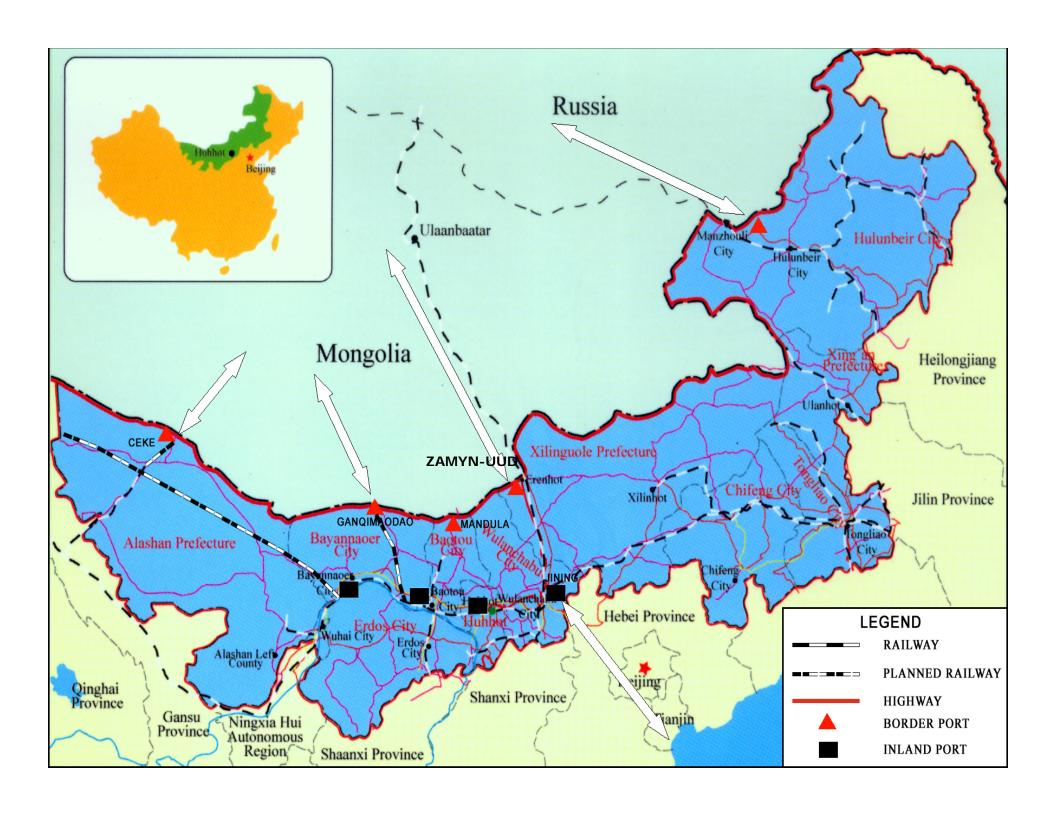
Development of Regional Cooperation Programs for Mongolia and the People's Republic of China-RETA 6370

Joint Dissemination Workshop on the Study of Zamyn-Uud & Erlian Border Development Program April 14, 2009 Hohhot, Inner Mongolia, PRC

Asian Development Bank

Robert L. Wallack, Trade Logistics & Border Development, United States Asian Development Bank, TA-6370 (REG)



Actionable Statements

- "cooperation in this region should be institutionalized...and coordination strengthened"
- # "We always encourage the Chinese business sectors to have more exchanges with their counterparts in Northeast Asian countries..."
- # "We are supposed to upgrade the current information sharing facilities to better serve our businesses."
- -Vice Minister Yi Xiao Zhun, Ministry of Commerce, China, UNDP Greater Tumen Initiative Seminar, Ulaanbaatar, Mongolia, March 2009

Actionable Statements

- ## "The Joint Border Development Commission needs active oversight by the *Asian Development Bank* for 2-3 years to ensure effectiveness"
- -Chairman Orgodol Sanjaasuren, Mongol Post Bank, formerly with *World Bank and International Finance Corporation*
- # Regional projects have high payoffs, but are expensive and time consuming with a need to benefit all equally"
- -Mr. Adrian H. Ruthenberg, Country Director, Mongolia Resident Mission, *Asian Development Bank*

Mongolis | Class Provide | Cl

Contents

- **X** I. Border Trade Demand
- **#** II. Border Development Strategies
- # III. Joint Border Development Commission (Joint Border Control Conference)
- **X** IV. United States-Canada Joint Border Example
- **X** V. Working Groups/Committees
- **XI. Projects and Capacity Building**

I. Border Trade Demand Erlian

- # Erlian -US\$437.8-\$878.9 million: 26.15% trade growth from 2004-2007
- # Exports: Imports- 33%: 25% 2004-07 \$130 million: \$750 million in 2007
- # Exports: Building materials, Food Imports: Raw Materials: value added (Mongolia-mining, animal; Russia-timber)

Border Trade Demand

US \$16-\$375 million: 41.4% GDP growth from 1996-2007. US\$613-\$2,326 DI/capita: 26%

Forecasted: US \$4 billion 2020: 59% DI/capita of US \$6,176: 33%

Border Trade Demand Zamyn Uud

- Zamyn-Uud –2007 US \$1,288/capita
 GDP for Mongolia
- # Forecasted GDP- 8.3%-7% to 2020
- Trade Logistics Facilitiesfrom 2003-2007
- # MCA Rail Project: 17 million metric tons 2006 to 23 million no changes-41 million with changes by 2011

II. Border Development Strategies

38 Mongolia-<u>"Transit Mongolia & Action Plan"</u>

- # Erlian- "5432 Program"
- -Truck Border Road
- -North Border Logistics-Processing
- -East Rail Logistics- Processing
- -Airport with Logistics Area
- -Enterprises with plans: "cold chain"

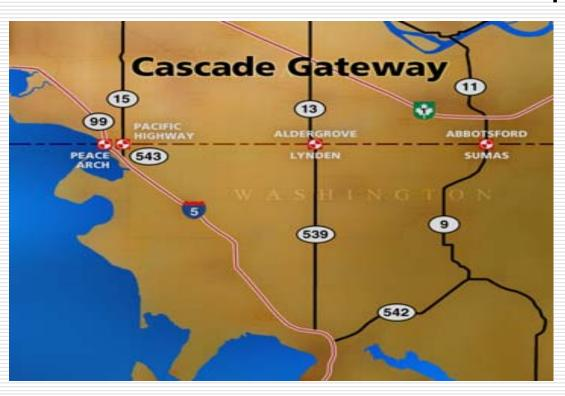
III. Joint Border Development Commission

- **♯** Joint Border Control Conference→

 Joint Border Development Commission:
- Who? Zamyn-Uud Special/NCTTF/Customs Erlian Border, Transport, Customs AND Private businesses of both sides
- # What? Harmonize Border Projects: Road, Rail, Logistics, FEZ, Urban (water, energy)
- **38** When? Monthly, Quarterly, Yearly

IV. United States-Canada Border

Joint Infrastructure Improvements



- ★ Steering Committee

 -monthly
- # Core Group-quarterly & decisions
- ★ General Assembly annually

Since 1997, secured over \$38 million from US-CAN

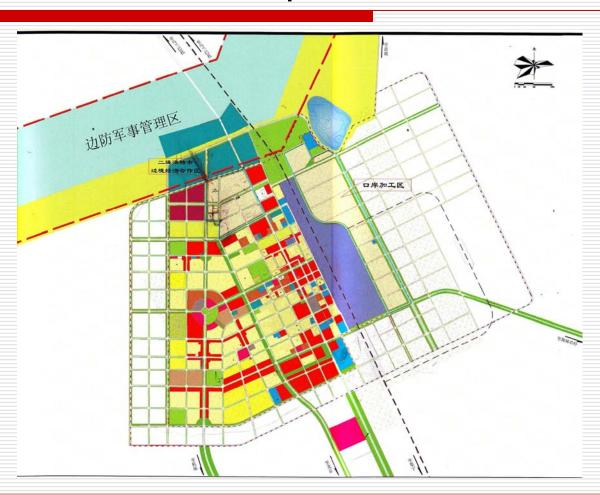
United States-Canada Border

- **#** Joint Government & Business Goals:
 - -A forum for ongoing communication
 - -Coordinate Planning as joint system not individual border crossings
 - -Distribute data and information
 - -Identify/Pursue improvements:

Infrastructure, Operations, Technologies



Joint Border Development Commission



V. JBDC Working Groups/Committees:

A. Operational Improvements

Transloading→International Practices with supply chain value add services

- 1.)Manual→Pallets/Forklifts→
 containerization of all cargo in the future
- 2.)Border/Yard Chaos→Registration/Scheduling System Software
- 3.) Certificates of Conformity/Erlian Lab

B. Infrastructure Improvements

- 1.) Loading Platforms
- 2.) Warehouses
- 3.) Yard Roads-Parking
- 4.) Choyr-Zamyn-Uud
- 5.) Water Pipelines

General Arrangement Plan (GAP)







C. Policy Improvements

1.) SMGS-UBTZ

Harmonize Railway & Freight Forwarding Laws

2.) Truck Crossing Agreement

Working Group-Nov 08, Mar 09- 1991 Agreement Manzhouli municipal border agreement

3.) Free Economic Zone Harmonization

Harmonize with Erlian FEZ/Logistics Plans Xinjiang-Horgos & Kazakhstan Border

Policy Improvements

4.) Data Exchanges

Customs Mutual Assistance/CAREC

5.) International Trade Corridor Mgt

Objectives, Roles & Responsibilities





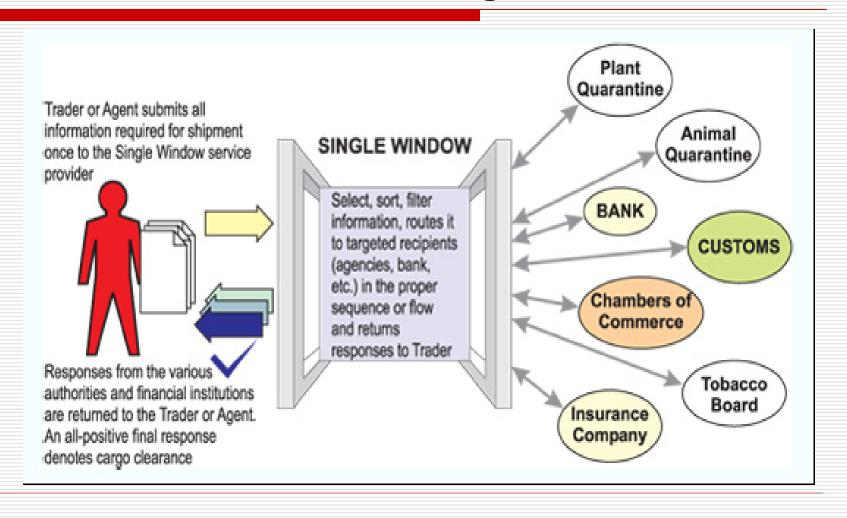
Asian Development Bank Intervention Short-Term VI. *Projects & Capacity Building*

- # Joint Website Mongolia PRC Russia CIECC, Beijing (\$65,000/\$35,000)
- **Single Electronic Window**
 - -data agreement
- **X** Training-Case Studies
- **Study Tours**-By a Working Group in the Joint Border Development Commission

Assessment of Training Needs

- **# Working Group of Capacity Building**
 - -Assess the needs and goals, jointly
 - -list of site locations & participants
- **X** Suggestions: Tianjin-Binhai; Hailar; Hong Kong-Shenzhen; and the Cascade Gateway, U.S.A.
- Concepts in Case Studies: (ADBI)
 Intermodalism; Information Systems;
 PPP; Delivery of Urban Services; IPA

Single Electronic Window Internal & Bilateral Agreements



Source: Internet- Wikipedia

Thank You

Questions/Answers



Robert L. Wallack, Trade Logistics & Border Development Expert, U.S.A. robert.wallack@rlw-international.com for ADB