

ВИРТУАЛЬНОЕ КОНСУЛЬТАЦИОННОЕ СОВЕЩАНИЕ С НАЦИОНАЛЬНЫМИ КООРДИНАТОРАМИ ЦАРЭС 16 Июня 2020 года



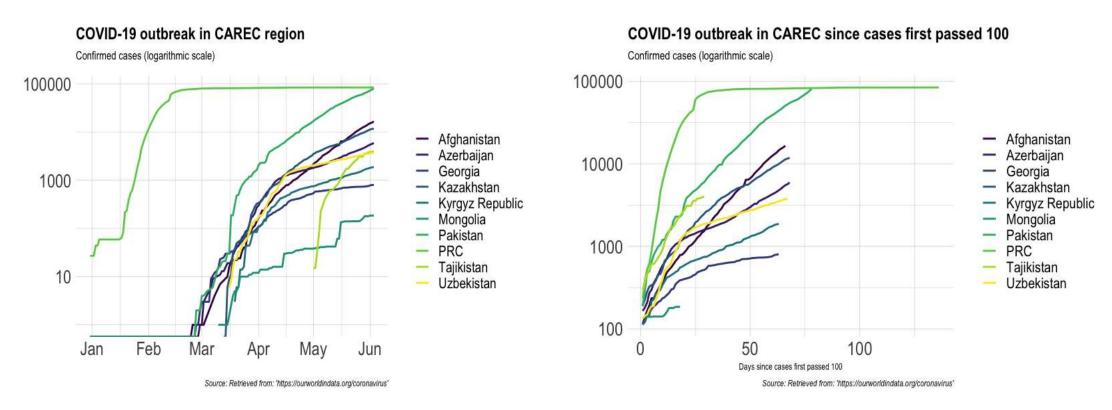
VIRTUAL CONSULTATION MEETING WITH THE CAREC NATIONAL FOCAL POINTS

Session 1: COVID-19 Economic Impact 16 June 2020



ВИРТУАЛЬНОЕ КОНСУЛЬТАЦИОННОЕ СОВЕЩАНИЕ С НАЦИОНАЛЬНЫМИ КООРДИНАТОРАМИ ЦАРЭС 16 Июня 2020 года

COVID-19 in CAREC region

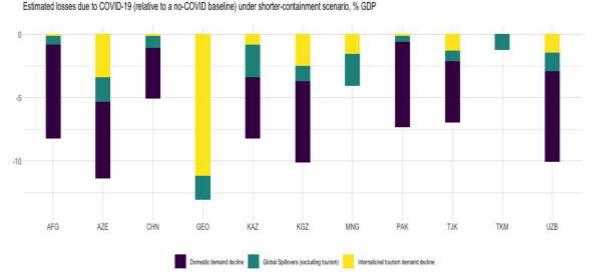


COVID-19's Impact on CAREC countries



ВИРТУАЛЬНОЕ КОНСУЛЬТАЦИОННОЕ СОВЕЩАНИЕ С НАЦИОНАЛЬНЫМИ КООРДИНАТОРАМИ ЦАРЭС 16 Июня 2020 года

Economic Impact of the COVID-19 Outbreak

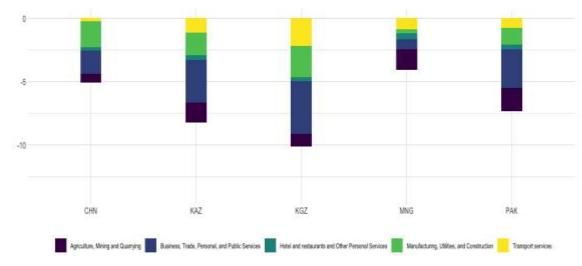


Source: Abled, A., M. Aras, E. Lavina, R. Pladas, J. Pagaduan, and C. Jabagat, Enthorning, "The Impact of COVID-13 on Developing Asian Economies: The Role of Outbreak Severity, Cantainment Shingenoy, and Mobility Deslines," in COVID-In Emerging and Developing Countries, Sincero Diservice and Ugo Panizza (etc.), Lonotino: Centre for Economic Policy Research

Note: Domestic demand decine bar is presented only for economies with outbreaks counting more than 1,000 cases.

COVID-19's Sectoral Impact on Selected CAREC countries

Estimated losses due to COVID-19 (relative to a no-COVID baseline) under shorter-containment scenario, % GDP

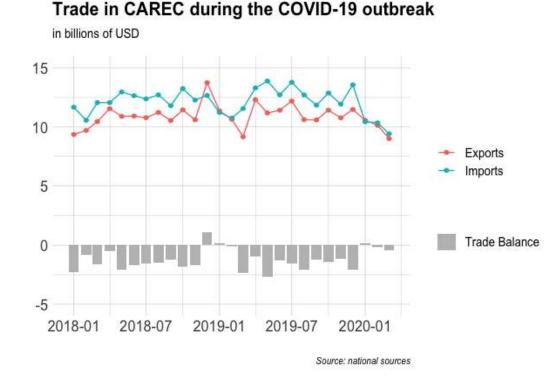


Source: Albed, A., M. Aras, E. Lawine, R. Plattas, J. Pagaduan, and C. Jabagat, furthcoming. "The Impact of COVID-19 on Developing Asian Economics." The Role of Outbreak Seventy. Containment Stringency, and Mobility Declines, "in COVID in Emerging and Developing Countries, Simeon Djankov and Ugo Panzas (eds.). London: Cante for Economic Policy Research.

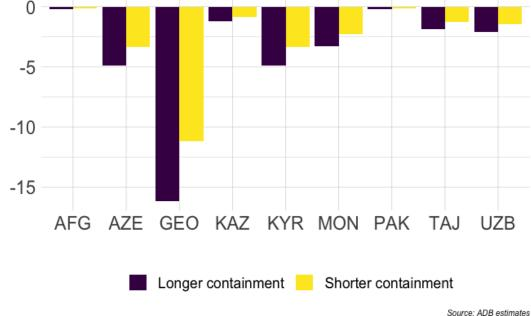


ВИРТУАЛЬНОЕ КОНСУЛЬТАЦИОННОЕ СОВЕЩАНИЕ С НАЦИОНАЛЬНЫМИ КООРДИНАТОРАМИ ЦАРЭС 16 Июня 2020 года

Limited movement of people and goods across borders



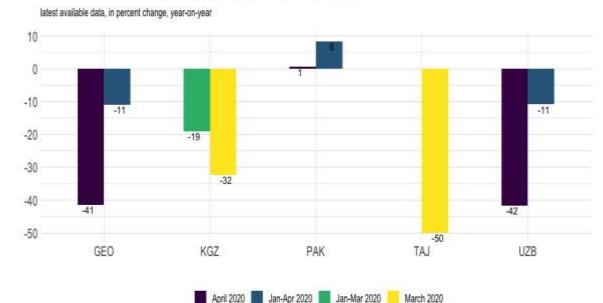






ВИРТУАЛЬНОЕ КОНСУЛЬТАЦИОННОЕ СОВЕЩАНИЕ С НАЦИОНАЛЬНЫМИ КООРДИНАТОРАМИ ЦАРЭС 16 Июня 2020 года

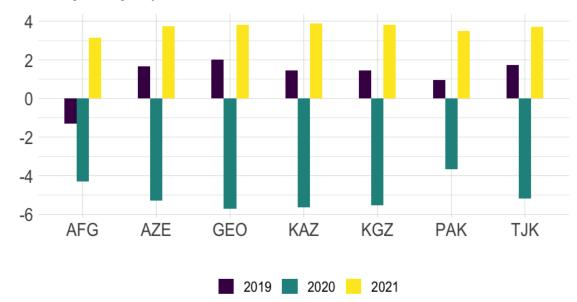
The COVID-19 economic shock will be magnified by the loss of remittances in most CAREC countries



Change in Remittances Inflows During the COVID-19 Outbreak

% GDP growth, weighted by remittance share

GDP Growth in Top Remittance Source Countries



Source: national sources, IMF latest country reports, ADB calculations Note: Data for Tajikistan covers March and the first half of April 2020.

Source: IMF WEO April 2020, ADB estimates