Central Asia Regional Economic Cooperation

CAREC Secretariat Asian Development Bank



What is CAREC?

Partnership

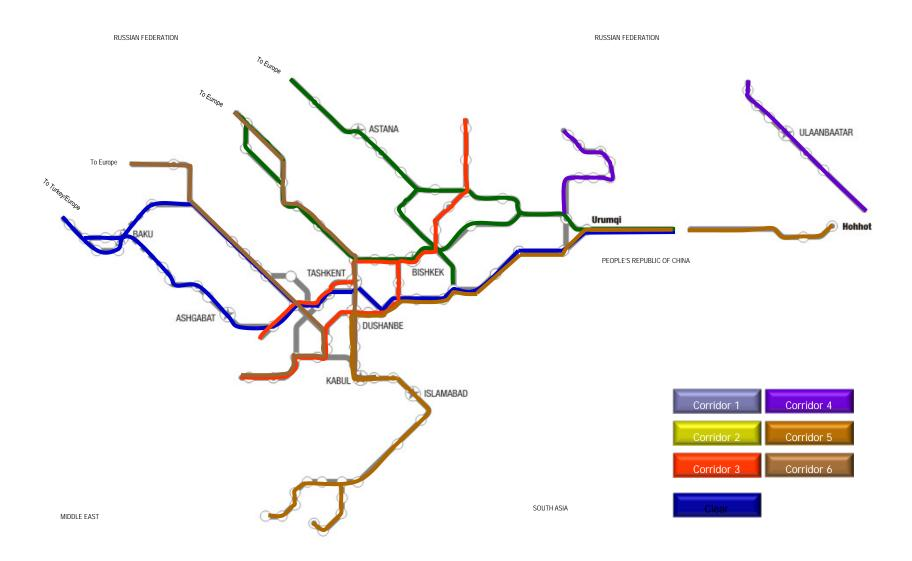
- 10 countries and 6 IFIs, each with clear roles
- Strong IFI collaboration, but leadership by countries
- ADB is CAREC Secretariat

Action-oriented

- Based on clear strategy and action plan
- Invest in transport, energy, and trade facilitation
- Promote capacity development and networking



CENTRAL ASIA REGIONAL ECONOMIC COOPERATION TRANSPORT CORRIDORS

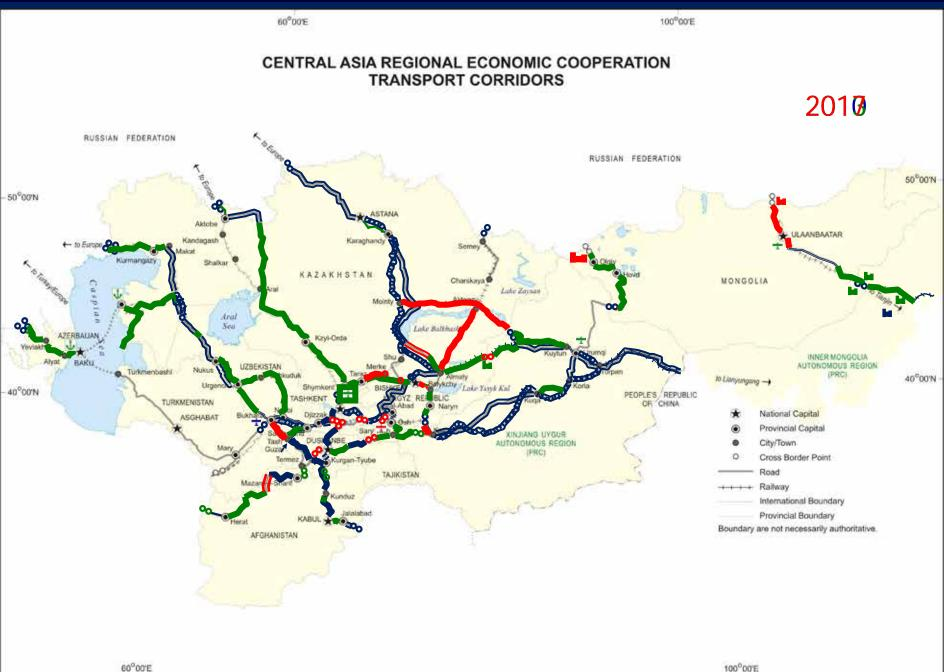


Progress (as of Feb 2012)

CORRIDOR	ROADS & RAILWAYS COMPLETED			
1	Roads – 1,650 km (43%)			
Europe and East Asia	Railways – 1,650 km (45%)			
2	Roads – 940 km (59%)			
Mediterranean-East Asia	Railways – 110 km (13%)			
3	Roads – 1,270 km (81%) –			
Russian Fed-Middle East	Afghanistan's first railway completed			
and South Asia				
4	Roads – 690 km (35%)			
Russian Fed-East Asia	Railways – 210 km (82%)			
	PRC's Jining-Zhangjiakou railway			
	completed			
5	Roads – 698 km (75%)			
East Asia-Middle East and	Tajikistan's Dushanbe-Kygyz Border			
South Asia	Rehabilitation Phase II completed			
6	Roads – 1,183 km (48%)			
Europe-Middle East and	Railways – 599 km (50%)			
South Asia	Uzbekistan's railway project 3			
	completed			
TOTAL ROADS: about 4,000 km or 49% of the total				
TOTAL RAILWAYS: about 2,240 km or 37% of the total				

4





Key Achievements in Trade Facilitation

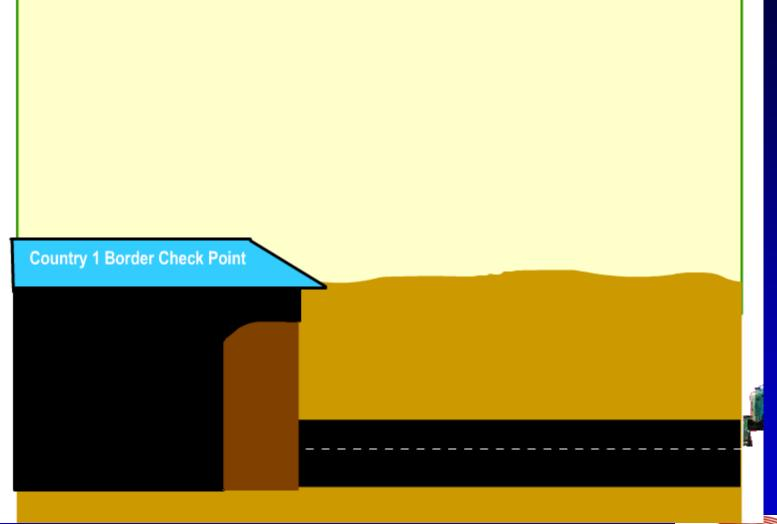
Promoted customs cooperation and transit

- Capacity building and investments on customs reforms
- Customs modernization, adoption of risk management and postentry audit, and joint customs control started
- Safe packet systems in KAZ and KGZ in place
- Cross-border transport agreement signed by KGZ and TAJ

Carried out integrated trade facilitation

- Regional association of road carriers and freight forwarders established
- Corridor performance being monitored and measured
- Regional improvement of border services (improvement of border crossing points and set up of single windows)







Approved CAREC Projects (\$ million; as of Jan 2012)

	Funding Source						
Sector	ADB	EBRD	IsDB	WB	Govts	Others	Total
Transport	5,059	642	1,041	4,065	2,933	435	14,175
Trade Facilitation	48	-	14	133	50	1	246
Energy	1,108	348	247	373	831	368	3,275
Total	6,215	990	1,302	4,571	3,814	804	17,696



CAREC 2020: Focus, Action, Results

Strategic objectives

- Expanded trade
- Improved competitiveness
- Operational priorities
 - S Transport, energy, trade
 - S CAREC Institute, economic corridors
- Medium-term priority projects list
- Country ownership
- Better partnerships



TTF Future Directions

- Conduct midterm review of TTF strategy and action plan
- Implement priority projects/address gaps
- Implement transport facilitation measures
- Continue customs modernization and other measures (including SPS)
- Improve border facilities and implement single window
- Study transformation of transport corridors into economic corridors



Summary of MTPP Transport

Country	No.	Project	Firm Proj	jects	High Case Projects	
Esti		Cost Estimates (US\$ mil)	No. of Projects with Confirmed Financing from IFIs/Gov	Financing Amount (US\$ mil)	No. of Projects Requiring Financing	Financing Amount (US\$ mil)
AFG	8	1,452	6	927	2	525
AZE	3	2,324	2	809	1	1,515
PRC	0	0	0	0	0	0
KAZ	5	4,791	3	1,459	2	3,332
KGZ	8	819	1	120	7	699
MON	5	2,497	1	45	4	2,452
PAK	14	5,515	2	307 ¹	12	5,208
TAJ	5	1,196	3	556	2	640
ТКМ	2	654	0	0	2	654
UZB	18	3,408	18	3,241	0	167 ²
TOTAL	68	22,627	36	7,434	32	15,192

¹ additional \$213 million financing to be determined

² financing to be determined



CAREC 2020: Focus, Action, Results

> Ronnie Butiong Head, CAREC Secretariat *rabutiong@adb.org*

