

# SPS Market Access Prioritization tool (SPS-MAP)

#### Dr Kenza Le Mentec

Implementing a Common Reform Agenda for Modernizing SPS
Measures

29-30 June 2015, Ashgabat, Turkmenistan

# **SPS-MAP**

A tool to inform SPS decision-making processes and help prioritize SPS capacity building options for market access based on the Multi-Criteria Decision Analysis (MCDA)

### **Context**

- Many countries face challenges complying with SPS measures in international trade
- SPS capacity-building needs are often substantial
- Challenges to establish priorities in face of resource constraints
- Information on which to base decisions often limited (supply and/or poor quality)
- Decision-making processes often ad hoc and lack transparency
- As a result, there is often a struggle to raise resources, while those resources that are available are often used inefficiently
- Need for more coherent and defensible priority-based decisions

### What is SPS-MAP?

- Way of making choices on basis of multiple criteria
- Applied when:
  - Choices driven by more than one criterion
  - No one option is clearly the best
- Recognizes the need to make trade-offs when options perform well on some criteria and less well on others
- Widely used family of techniques in private and public sectors

# Aim of the SPS-MAP (MCDA framework)

- Provide structured approach to establishing priorities between alternative SPS capacity building options (exports)
- Facilitates inputs from diverse public/private stakeholders
- Promotes transparency and aids decision-making

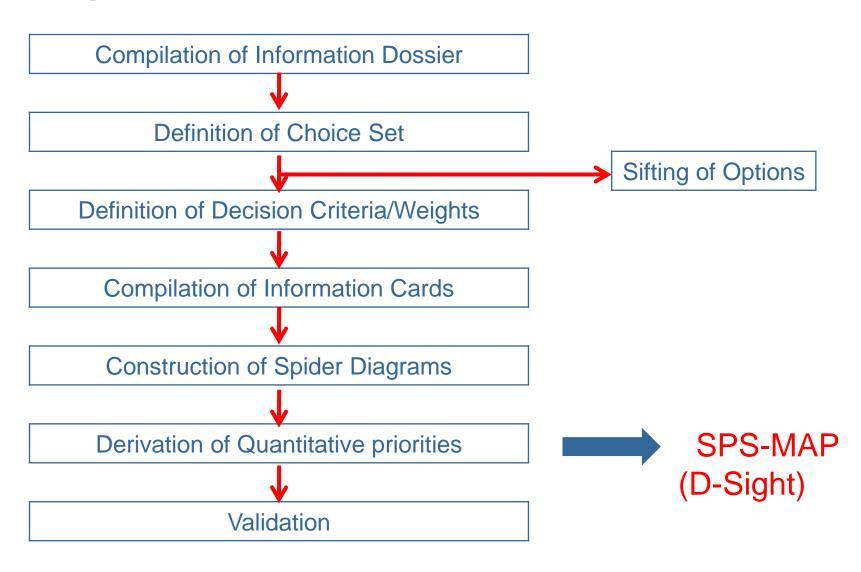


- Demand-driven capacity building
- Greater resource efficiency
- Enhanced trade and social outcomes and impacts

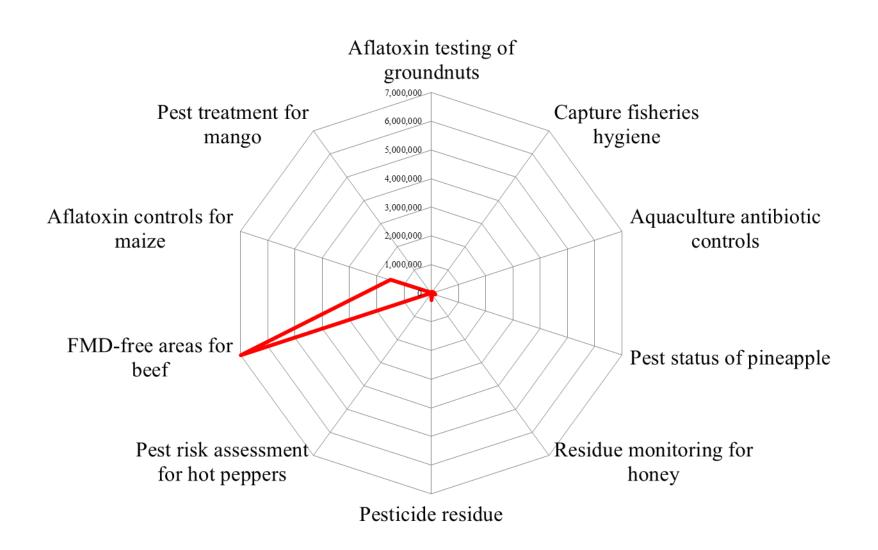
### **Priority-Setting Framework**

Criteria	Weights	Options				
		Option1	Option 2	Option 3	Option 4	Option 5
Cost	20%	\$3 million	\$500,000	\$2 million	\$250,000	\$3 million
Growth in Exports	30%	30%	20%	50%	10%	15%
Small farmers	30%	No	Yes	No	Yes	Yes
Poverty impacts	20%	Minor	Major	Moderate	Minor	Major
Ranking		5	1	3	2	4

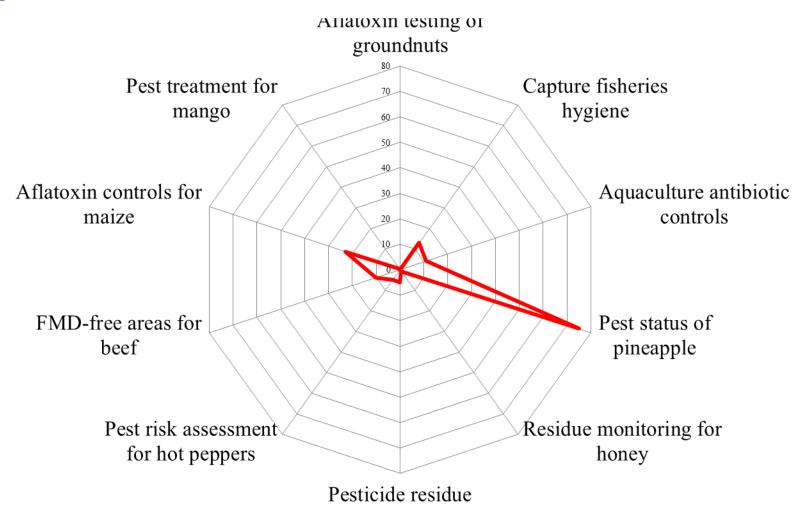
# Stages in prioritization process



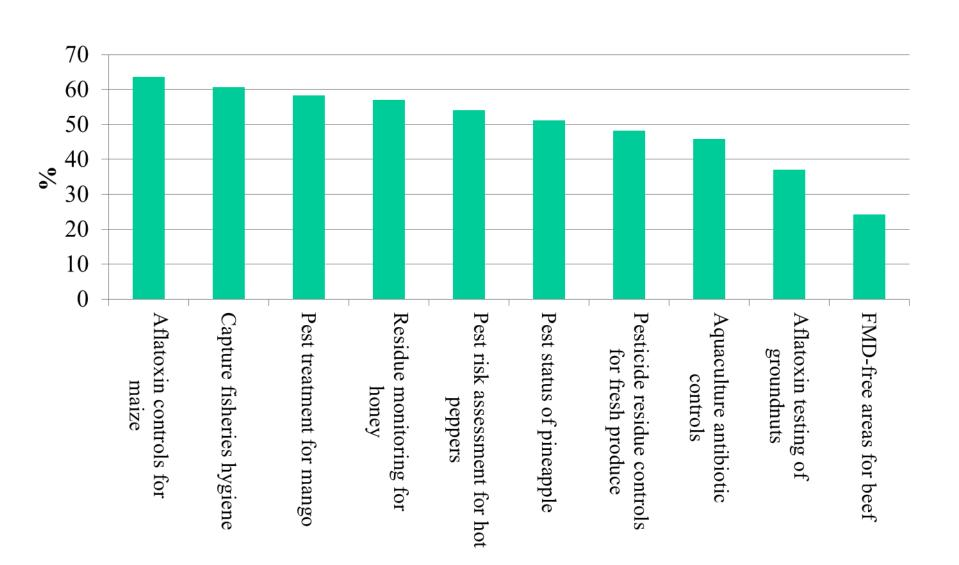
# Decision criteria measures: up-front investment



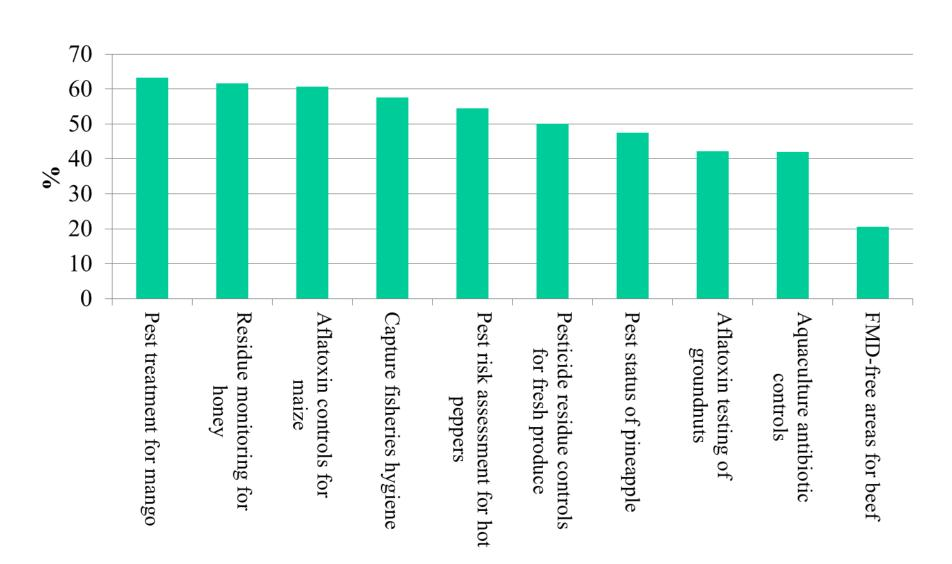
# Hypothetical decision criteria measures: trade impact



# **Baseline prioritization**



# **Equal weights prioritization**



### Where has the SPS-MAP framework been used?

### With STDF involvement:

- Pilot applications in Mozambique and Zambia (2011)
- Belize (STDF project, 2012)
- Regional workshops for Africa (Johannesburg, 2011) and Asia
   & Pacific (Bangkok, 2012)
- Viet Nam (ongoing)

### By national teams with COMESA and USDA/USAID support:

- Ethiopia\*, Malawi, Rwanda, Seychelles, Uganda\*
- \* STDF provided license keys for the computer software (D-Sight) used to run the analysis to Ethiopia and Uganda

# **Challenges**

- Importance of a committed national driver / leader
- Outputs depend on inputs importance of access to available information and stakeholder participation
- Data collection requires time and effort avoid "rush" towards the software
- Asking and answering the right questions value of an inter-disciplinary team (food safety, animal/plant health and trade experts + economist)
- "Institutionalizing" the approach moving towards the use and re-use of SPS-MAP (e.g. by national SPS committees)

# Experiences so far.....

- Value of the process:
  - ✓ Public-public and public-private sector dialogue
  - ✓ Attention on concrete SPS problems and impacts
  - ✓ Utility of the information dossier
  - ✓ Information cards help to spot any "manipulation" or bias, and focus attention on data gaps
- Transparency in how rankings are generated
- Useful inputs to target funding proposals, action plans, etc.
- "Evidence" to leverage national/donor resources

### For more information:

Standards and Trade Development
Facility
World Trade Organization
Centre William Rappard
Rue de Lausanne 154
CH-1211 Geneva
Switzerland

STDFSecretariat@wto.org
pablo.jenkins@wto.org
www.standardsfacility.org

Sign up for STDF E-newsletter!

