Results Framework Progress Report

CAREC Senior Officials' Meeting 16-17 April 2010

Prepared by CAREC Unit





For endorsement

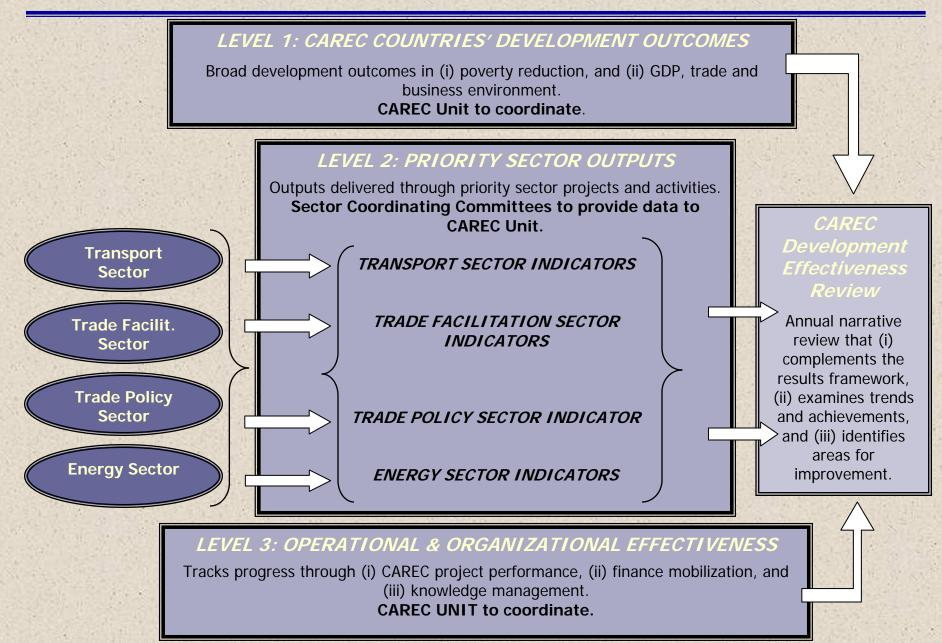
✓ Performance indicators at levels 1 and 3
 ✓ Performance indicators at Level 2 for

 (i) Transport
 (ii) Trade Facilitation
 (iii) Trade Policy

For information
 ✓ ESCC progress for Level 2 indicators



Overall Results Framework



Selected Indicators

Indicators are:

Quantifiable and comparable
 Relevant and substantive
 Practical and flexible

Indicators will provide: Definitions
 Data collection mechanisms



Poverty Reduction

- Population living below \$2/day
- Human Development Index
- Gender-Related Development Index

GDP, Trade and Business, Infrastructure Development

- ✓ GDP per capita PPP (\$)
- Employment to population ratio (%)
- ✓ Women employed in non-agricultural sector (%)
- Real growth in trade of goods and services (%)
- Foreign direct investment, net inflows (% GDP)
- Intraregional energy exports (\$)
- GDP per unit of energy use (2005 PPP \$ per kilogram of oil equivalent)



Transport

Expressways or national highways built or upgraded (km)

Proportion of total CAREC road corridor built or upgraded (%)



Trade Facilitation


 \checkmark

Time taken to clear border crossing (minutes) Costs incurred at border crossing clearance (\$) Speed taken to travel corridor section (km per hour)

Costs incurred to travel corridor section (\$)

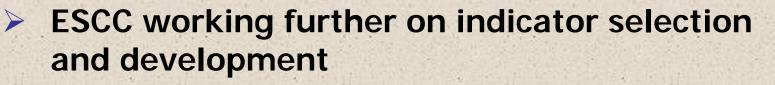


Trade Policy





Energy



Energy sector performance indicators will be agreed by July 2010



Operations Growth

- CAREC-related projects, approved (loans and grants, annual number)
- Volume of approved CAREC-related projects (loans and grants, \$ million)
- Completed CAREC-related projects (number)

Finance Mobilization

- Overall new (approved) funding for CAREC-related projects (loans and grants, \$ million)
- CAREC technical assistance financing gap (\$, '000)

Knowledge Management

- Ratings of CAREC-related technical assistance projects completed (% successful)
- Regional dissemination and sharing of knowledge among CAREC partners [work-in-progress]
- Participants in CAREC-supported training programs (number person days/number of courses or seminars held)

Indicator Sources

Level 1

Established international databases

Level 2

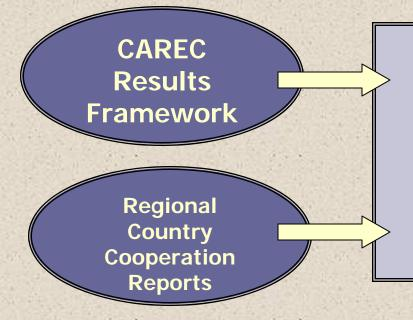
- CAREC-related projects and activities
- Priority sector coordinating committees

Level 3

- Public domain databases
- CAREC MI and country partners



Development Effectiveness Review



CAREC DEVELOPMENT EFFECTIVENESS REVIEW

Annual narrative review that (i) complements the results framework, (ii) examines trends and achievements, and (iii) identifies areas for improvement.

Deliverable for 9th Ministerial Conference



'Results Matter'

Thank you!

