TRADE INFORMATION PORTAL

Rationale

- CITA 2030 underscores the importance of information for trade
 - Trade is facilitated when information is easily available; transparency complements liberalization and promotes efficiency
 - Evidence-based decision-making, policy analysis, and coordination, strengthens institutions
- A Trade Information Portal will
 - build data collection and management capacity
 - complement trade facilitation initiatives such as Single Window
 - help WTO members comply with the publication requirement of TFA
 - ultimately reduce information costs thereby encouraging more trade





Trade Statistics V Import Process V Export Process V Services Trade Trade Support Directories Contact Us

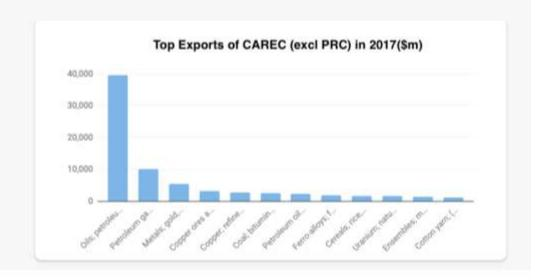
At a Glance

TOP MARKETS (\$B)

PRC 21.2 Italy 12.2 7.5 Russia 5.5 Netherlands Turkey 4.3 3.7 Switzerland 3.6 US France 2.9 2.5 UK Spain 2.3

TOP SOURCES (SB)

PRC 29.3 20.6 Russia UAE 7.8 USA 5.7 Turkey 5.4 3.6 Germany 3.0 Japan Saudi Arabia 2.7 Uzbekistan 2.7 Indonesia 2.6



Intra-CAREC Exports, 2017 (US\$)

	Afghanistan	Azerbaijan	Georgia	Kazakhetan	Kyrgyz Republic	Mongolia	PRC	Pakistan	Tajikistan	Turkmenistan	Uzbekistan
Afghanistan		52,239,400	139,175	562,908,327	2,547,376	0	541,155,039	1,389,704,314	34,721,543	0	507,912,249
Azerbaijan	0		272,149,864	105,924,066	1,121,962	0	388,299,645	12,523,465	54,155	103,796,226	24,980,631
Georgia	0	471,349,300		38,404,694	2,153,527	30	917,276,335	5,612,167	31,932	112,823,640	61,915,979
Kazakhstan	3,169,287	34,255,100	51,775,234		266,192,624	2,437,065	11,651,494,503	70,668,670	20,008,760	41,663,874	991,308,924
Kyrgyz Republic	0	603,300	9,446,987	490,323,237		268,633	5,646,068,526	896,293	6,089,623	436,561	169,096,079
Mongolia	910	65,200	1,092,345	72,501,417	1,741,458		1,355,604,286	162,493	876,625	0	319,770
PRC	3,422,160	443,807,400	201,701,712	5,773,390,980	97,473,587	5,269,005,110		1,459,737,498	168,998,826	6,202,947,899	1,590,493,503





Trade Statistics V Import Process V Export Process V Services Trade Trade Support Directories Contact Us

TRADE IN GOODS

Afghanistan

Azerbaijan

People's Republic of China

Georgia

Kazakhstan

Kyrgyzstan

Mongolia

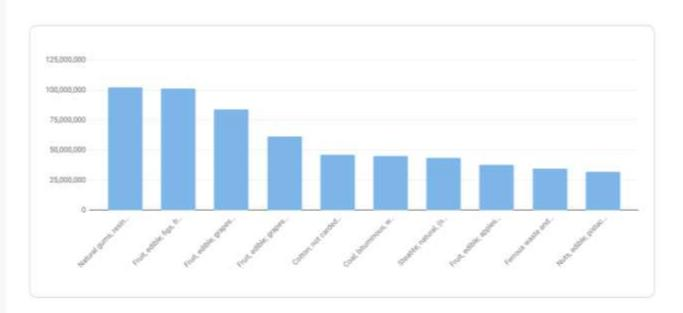
Pakistan

Turkmenistan

Uzbekistan

Trade in Goods

Afghanistan



HS6	Exports (Value, US\$)		TOP MARKET
130190	102,344,761	Natural gums, resins, gum-resins and oleoresins, n.e.c. in heading no. 1301	India (99%)
80420	101,431,482	Fruit, edible; figs, fresh or dried	India (99%)
80620	83,843,517	Fruit, edible; grapes, dried	India (90%)
80610	61,502,429	Fruit, edible; grapes, fresh	Pakistan (99%)
520100	46,279,797	Cotton; not carded or combed	Pakistan (100%)
270112	45,192,548	Coal; bituminous, whether or not pulverised, but not agglomerated	Pakistan (100%)





Trade Statistics ~

Import Process ~

Export Process >

Services Trade

Trade Support

Directories

Contact Us

TRADE IN SERVICES

Afghanistan

Azerbaijan

People's Republic of China

Georgia

Kazakhstan

Kyrgyzstan

Mongolia

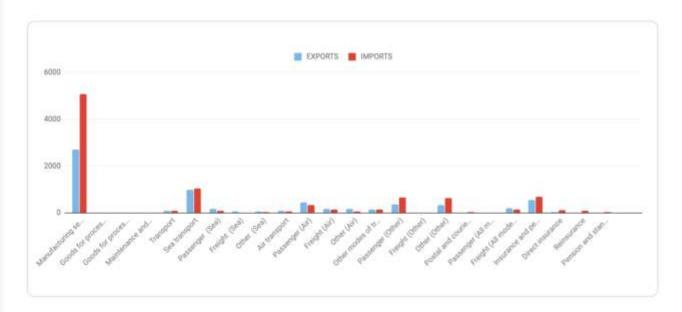
Pakistan

Turkmenistan

Uzbekistan

Trade in Services

Azerbaijan



AZERBAIJAN: SERVICES EXPORTS AND IMPORTS (\$m), 2017	EXPORTS	IMPORTS
Services	2688.439	5067.752
Manufacturing services on physical inputs owned by others	1.902	1.325
Goods for processing in reporting economy, Goods returned, Goods received	1.738	0.038
Goods for processing abroad - Goods sent , Goods returned	0.164	1.287
Maintenance and repair services n.i.e.	97.133	92.581
Transport	971.396	1048.362





Trade Statistics V Import Process V Export Process V Services Trade Support Directories Contact Us

INVESTMENTS

Afghanistan

Azerbaijan

People's Republic of China

Georgia

Kazakhstan

Kyrgyzstan

Mongolia

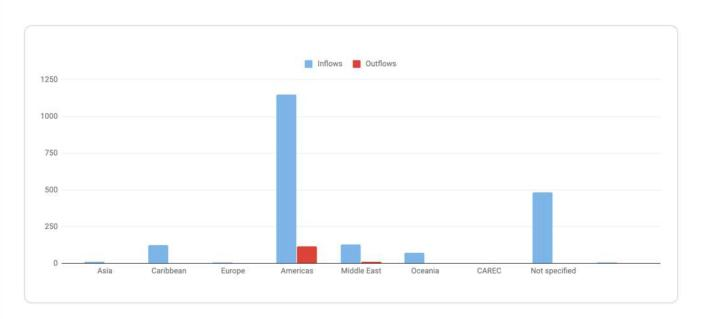
Pakistan

Turkmenistan

Uzbekistan

Investments

Georgia



GEORGIA: INVESTMENT INFLOWS by SOURCE and OUTFLOWS by DESTINATION, 2017 (\$m)	Inflows	Outflows
Africa	9.2	3.15
Asia	122.8	
Caribbean	4.7	
Europe	1150	114.26
Americas	130.8	9.07
Middle East	74.1	





Trade Statistics >

Import Process V

Export Process >

Services Trade

Trade Support

Directories

Contact Us

Import Process and Requirements

IMPORT PROCESS

AFG - https://customs.mof.gov.af/all-procedures/

AZE - https://customs.gov.az/en/e-xidmetler/

PRC - http://english.customs.gov.cn/

GEO - https://www.rs.ge/Default.aspx?

sec_id=4810&lang=2#

KAZ - http://kgd.gov.kz/ru/content/spravochniki-0

KGZ - http://www.customs.gov.kg/

MON - http://customs.gov.mn/en/clearance/export-import

PAK - https://www.fbr.gov.pk/categ/imports-exports/51149/70850/131173

TKM - https://customs.gov.tm/en/customs-control

PROCESS FLOW

Afghanistan
China
Georgia
Kazakhstan
Kyrgyz Republic
Mongolia
Pakistan

IMPORT TARIFFS

Afghanistan China Georgia Kazakhstan Kyrgyz Republic Mongolia Pakistan

FORMS

Lorem ipsum dolor sit amet, consectetur adipiscing elit, sed do eiusmod tempor incididunt ut labore et dolore magna aliqua. Ut enim ad minim veniam, quis nostrud exercitation ullamco laboris nisi ut aliquip

SANITARY AND PHYTOSANITARY MEASURES

Lorem ipsum dolor sit amet, consectetur adipiscing elit, sed do eiusmod tempor incididunt ut labore et dolore magna aliqua.

TECHNICAL REGULATIONS

Lorem ipsum dolor sit amet, consectetur adipiscing elit, sed do eiusmod tempor incididunt ut labore et dolore magna aliqua. Ut enim ad minim veniam, quis nostrud exercitation





Trade Statistics V Import Process V Export Process V Services Trade Trade Support Directories Contact Us

Export Process and Requirements

EXPORT PROCESS

AFG - https://customs.mof.gov.af/all-procedures/

AZE - https://customs.gov.az/en/e-xidmetler/

PRC - http://english.customs.gov.cn/

GEO - https://www.rs.ge/en/5267#

KAZ - http://kgd.gov.kz/en/content/taxpayer-territory-1

KGZ - http://www.customs.gov.kg/

MON - http://customs.gov.mn/en/clearance/export-import

PAK - https://www.fbr.gov.pk/categ/imports-exports/51149/70850/131173

TKM - https://customs.gov.tm/en#

PROCESS FLOW

Afghanistan China Georgia Kazakhstan Kyrgyz Republic Mongolia Pakistan Tajikistan

FORMS

Lorem ipsum dolor sit amet, consectetur adipiscing elit, sed do eiusmod tempor incididunt ut labore et dolore magna aliqua. Ut enim ad minim veniam, quis nostrud exercitation ullamco laboris nisi ut aliquip

EXPORT REQUIREMENTS

Lorem ipsum dolor sit amet, consectetur adipiscing elit, sed do eiusmod tempor incididunt ut labore et dolore magna aliqua.





Trade Statistics V Import Process V Export Process V Services Trade Trade Support Directories Contact Us

Regulations Affecting Trade in Services

Mode 1 (Cross-Border Supply)

Mode 2 (Consumption Abroad)

Mode 3 (Commercial Presence)

Mode 4 (Presence of Natural Persons)

Georgia: Measures Affecting Trade in Services (Mode 1)

CATEGORY OF MEASURE	1.A.a.(b) - Legal services: Home country law and/or third country law (advisory/representation)	8621.(1) - Accounting services	8621.(2) - Auditing services	7.A.a.01 - Life insurance	7.A.a.02 (b) - MAT insurance	7.A.b Reinsurance and retrocession	7.B.a - Acceptance of deposits and other repayable funds from the public	7.B.b - Lending of all types, incl., inter alia, consumer credit, mortgage credit, factoring and financing of	7.8.f - Trading for own account or for account of customers, whether on an exchange, in an over-the-counter	Participation in	11.A.b - Maritime: Freight transportation
A. Conditions on market entry											
	Cross-border supply prohibited	Cross-border supply prohibited	Cross-border supply prohibited	Cross-border supply prohibited	Cross-border supply prohibited	Cross-border supply prohibited	Cross-border supply prohibited	Cross-border supply prohibited	Cross-border supply prohibited; Communical	Cross-border supply prohibited; Commercial	Cross-border supply prohibited





Trade Statistics V Import Process V Export Process V Services Trade Trade Support Directories Contact Us

Trade Support

POLICY AND PROCEDURAL SUPPORT

FUNDING

ACCESS TO FOREIGN MARKETS

TAX SUPPORT





Trade Statistics >

Import Process >

Export Process >

Services Trade

Trade Support

Directories

Contact Us

Directories

Government Agencies

AFGHANISTAN	Ministry of Commerce and Industries (MOCI) MOCI Compound, De-ull-Aman Road, Karte 3, Street 8th, District 6th Kaltul
AZERBAIJAN	Ministry of Economy 84, U. Hajibekov litreet Baku
PRC	Ministry of Commerce No. 2 Doing Chang'an Avenue Beijing
GEORGIA	Ministry of Economy and Statishable Development 2 Sanapiro Sireet Tollos
KAZAKHSTAN	Ministry of National Economy Mangala III avenue 8, House of Ministries entrance 14 Nur-Sultan
KYRGYZ REPUBLIC	Ministry of the Economy Chui. Avenue 106 Bishkele
MONGOLIA	Ministry of Foreign Affairs Peace Avenue, 7a Utaenbaster
PAKISTAN	Ministry of Commerce Block-A, Pak Secretarial Internation
TAJIKISTAN	Ministry of Economic Development and Trade 33 Sharus Street Dushanbe 734001
TURKMENISTAN	Ministry of Trade and Ferrign Economic Relations Archabil street, 52 Ashgebet 744000
UZBEKISTAN	Ministry of Investment and Foreign Trade Tashkent

Private Sector Associations

AFGHANISTAN	Afghanistan Chamber of Commerce and Industries
AZERBAJAN	Azerbaijan Republic Chamber of Commerce and Industry
PRG	All China Federation of Industry and Commerce
GEORGIA	Georgian Chamber of Commerce and Industry
KAZAKHSTAN	National Chamber of Entrepreneurs of the Republic of Kazairhatan "Adameken"
KYRGYZ REPUBLIC	Chamber of Commerce and Industry of the Kyrgyz Republic
MONGOLIA	Mongolian National Chamber of Commerce and Industry
PAKISTAN	Federation of Pakistan Chambers of Commerce and Industry
TAJIKISTAN	Chamber of Commerce and Industry of Tajikistan
TURKMENISTAN	Chamber of Commerce and industry of Turkmenistan
UZBEKISTAN	Chamber of Commerce and Industry of Uzbekistan

Development Partners

Fixed and Agriculture Organization (FACI) - http://www.lao.org/home/en/
UN Economic and Social Commission for Asia and the Pacific (UNESCAP)
- https://www.unissosq.org/
World Organization for Animal Health (ORE) - www.ole.int/

Support Needed from CAREC Members

feedback on the proposed contents

- commitment to provide official and regularly updated information on
 - (1) import and export procedures and requirements
 - (2) trade support available
 - (3) measures affecting services

designate a focal person for this purpose