Outlook for the Global Economy and CAREC Countries

Juha Kähkönen International Monetary Fund

November 6, 2014



Outline

The Global Economic Outlook

CAREC: Outlook, Risks, and Vulnerabilities



An uneven global recovery continues

Real GDP Growth Projections

(percent change from a year earlier)













	World	U.S.	Euro Area	Emerging markets	China	Russia
2013	3.3	2.2	-0.4	4.7	7.7	1.3
2014	3.3	2.2	0.8	4.5	7.4	0.2
2015	3.8	3.1	1.4	5.0	7.1	0.5



Global recovery remains fragile

Geopolitical risks (Russia-Ukraine, Middle East)

Further risks to growth in emerging market economies

Risks related to normalization of monetary policy in advanced economies

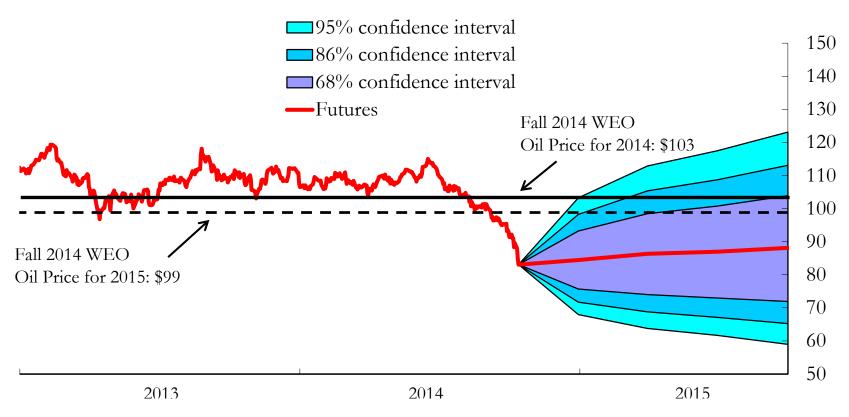
Protracted period of slow growth in advanced economies

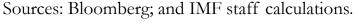


Oil prices have declined considerably since projections were made; risks are high in both directions

Brent Crude Oil Price¹

(U.S. dollars per barrel)





¹Derived from prices of futures and options on October 15, 2014.

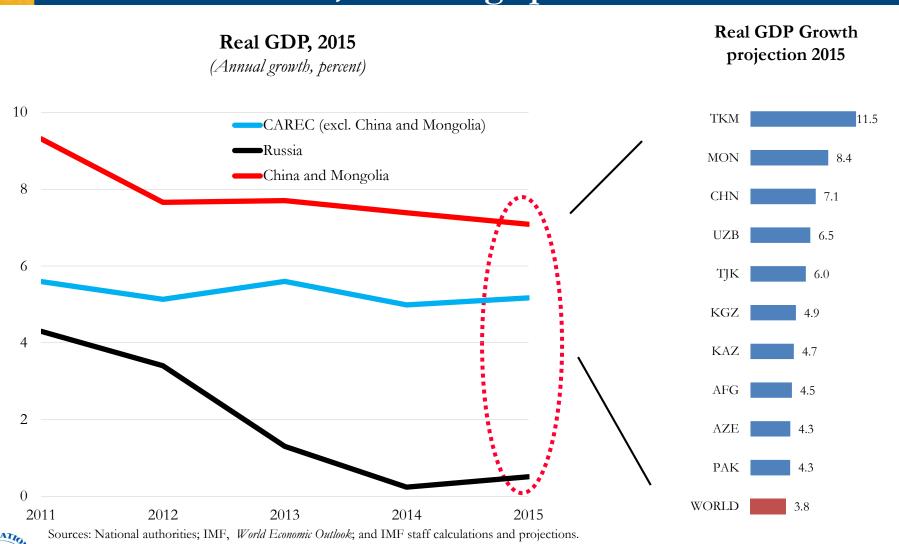


CAREC

The outlook for growth is broadly positive, although medium-term prospects are weakening while vulnerabilities remain



Growth is slowing due to weaker external and domestic demand, including spillovers from Russia



Inflationary pressures have picked up recently

CAREC Headline CPI Inflation

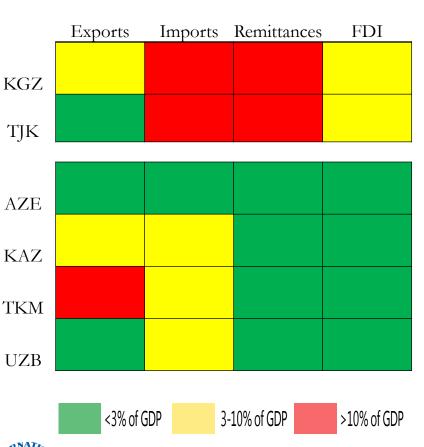
(12-month change; percent)



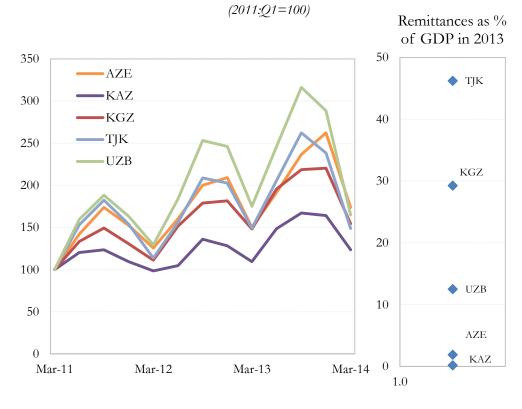


For most CAREC countries, downside risks to growth are driven by close linkages with Russia

Linkages with Russia



Remittances from Russia to selected CAREC Countries 1/



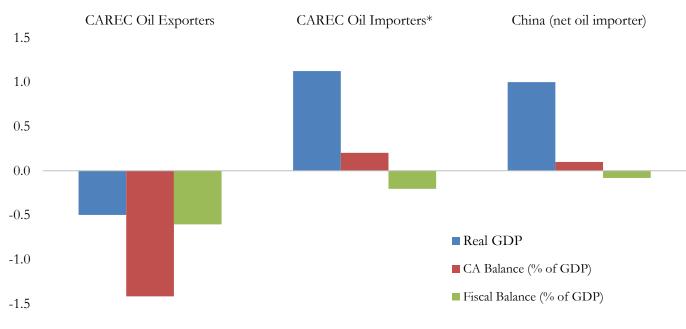
Source: Central Bank of Russia.



¹/ Boxes show the latest data available (2013:Q3).

Continued lower oil prices would have mixed effects on CAREC's oil exporters and importers

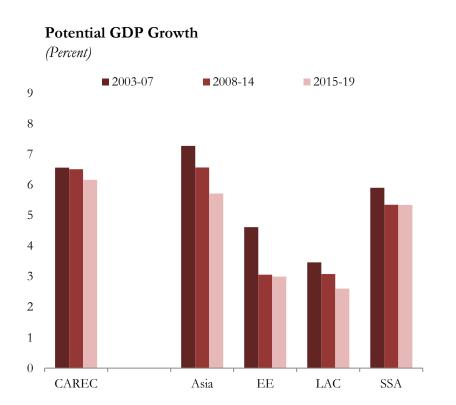
Effects of a 20 Percent Decline in Oil Prices from the Fall 2014 WEO Baseline, 2015

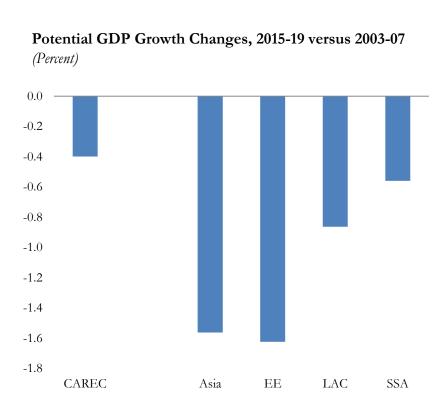






Vulnerabilities: slower medium-term growth prospects





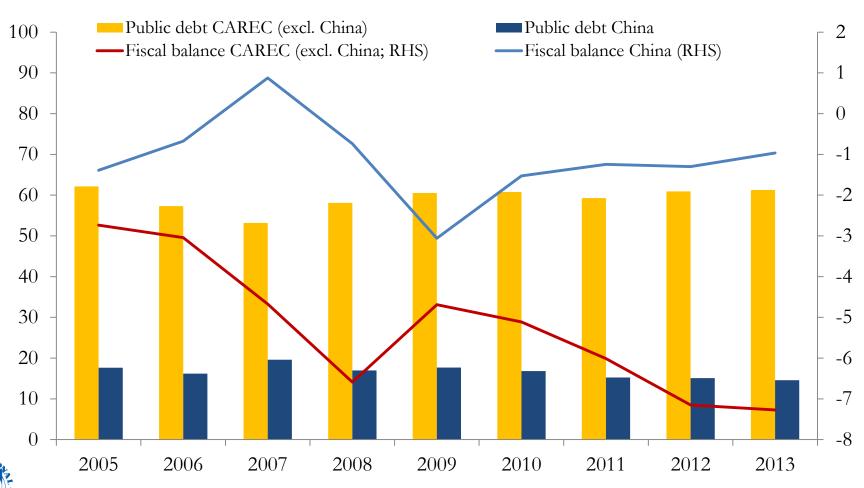
CAREC includes KAZ, KGZ, PAK, CHN and MON

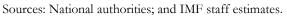


Vulnerabilities: weaker fiscal positions

Fiscal Balances and Debt

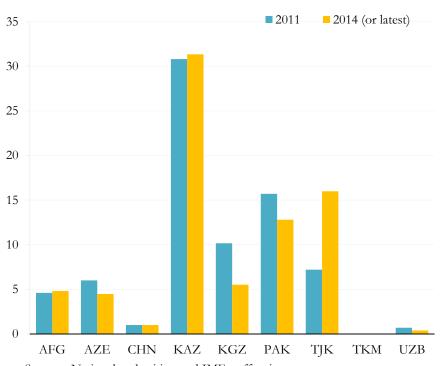
(Percent of GDP)





Vulnerabilities: elevated selected financial sector risks

Nonperforming Loans ^{1/} (On a 90-day basis; percent of total loans)



 $Sources:\ National\ authorities;\ and\ IMF\ staff\ estimates.$

Dollarization (Deposits in FX to total deposits) AFG AZE CHN KAZ KGZ MON PAK TJK TKM UZB

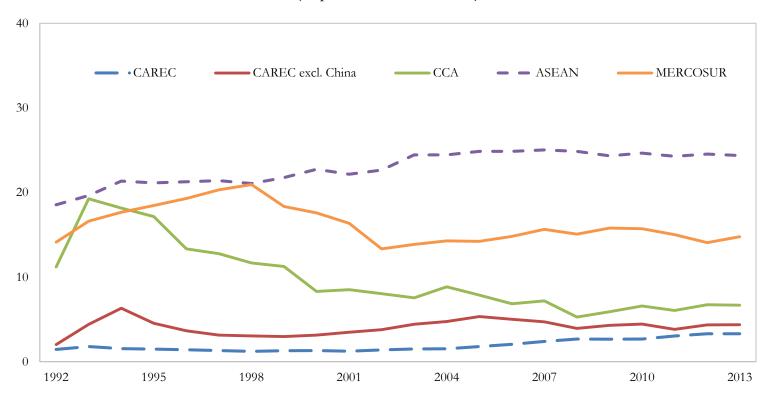


¹/ 90-day basis. (in Tajikistan: overdue by 30 days or more).

CAREC's low intra-regional trade

Intra-regional Trade

(as percent of total trade)





Successful economic integration within CAREC needs to be multilateral and market-driven





Key conclusions

Near-term

- Growth is slowing because of negative spillovers from Russia and weaker domestic demand, and risks are tilted to the downside.
- If buffers and financing allow, countries can slow the pace of fiscal consolidation, while maintaining credible medium-term plans. If inflation persists, monetary policy needs to be tightened. Macro-prudential policies need to be strengthened to reduce vulnerabilities.

Medium-term

- Potential growth is slowing.
- Bolstering economic integration, strengthening policy frameworks and reforms are key to mitigating shocks and ensuring sustainable, more inclusive growth.

